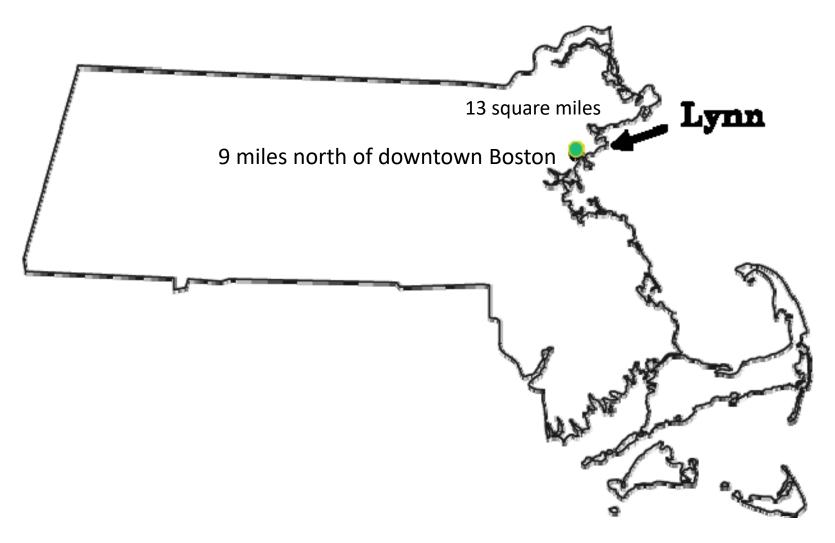
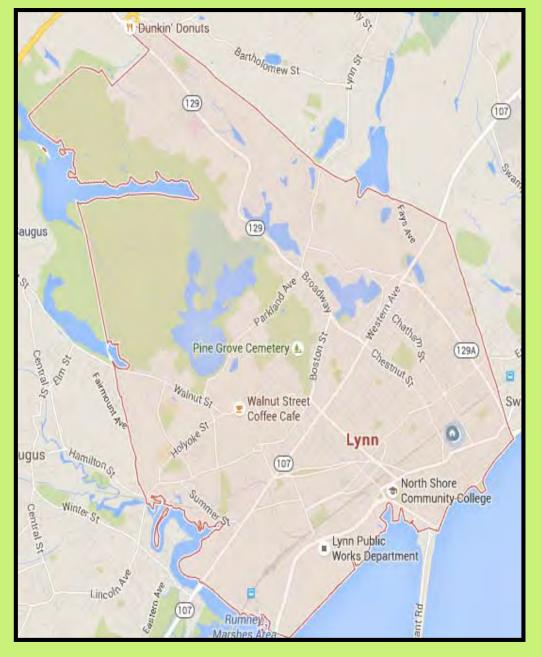
Lynn's Recycling IQ

Julia Greene Lynn D.P.W. April 3, 2018

Lynn is the 9th largest city in Massachusetts with a population of 91,000 people It is the largest city in Essex County





Lynn is Diverse

- White alone 42.6% 74.6%
- Hispanic 35.2
- Black alone 12.1
- Asian alone 6.9
- Two or more races 2.0
- Other race alone 1.0
- Native Hawaiian & other 0.2 Lynn is Young

25% of residents are under 18 years 21%

Lynn is a city of Immigrants 31% of residents are foreign born 15.8%

Lynn is a city of Renters55% of residents rent38%

Source: <u>http://www.city-data.com</u> * Massachusetts

WHY THE RECYCLING IQ?



WHERE TO START?

- 27,000 households
- 20 separate Recycling Routes over 10 Days

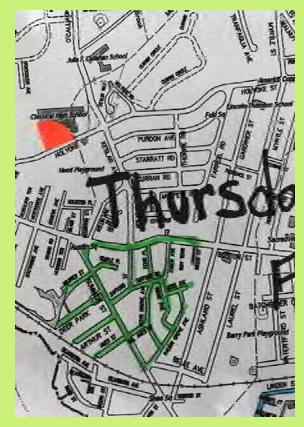
The most contaminated areas

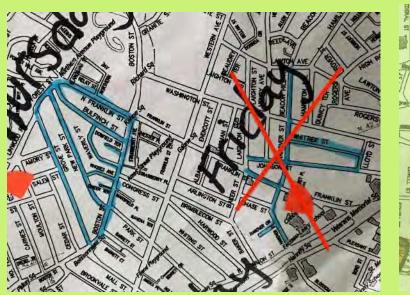
500 households

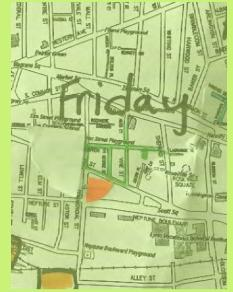
All 10 days

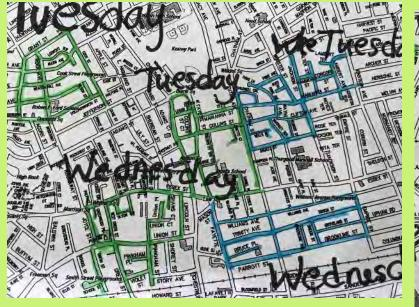
Visible













Lynn Recycling IQ Budget

City of Lynn Recycling IQ Gran	t E	Budget / All	ocations	
Communication Tools		Unit Cost	# Units	Total Cost
Printing of General Info Card & No Bag Card	\$	0.0727	39,200	\$ 2,848.00
General Info Card & No Bag Mail Prep		\$24.85 / M	38,900	\$ 966.67
General Info Card postage (EDDM)	\$	0.1777	33,700	\$ 5,257.20
Oops! Tags	\$	0.1650	3,700	\$ 610.50
Thank You Tags	\$	0.1650	3,700	\$ 610.50
Biggest Issue - standard mail	\$	0.28	5,200	\$ 1,456.00
Letter to property owners- ltr,env, postage	\$	0.55	3,000	\$ 1,650.00
Clear Channel Billboards	\$	1,550.00	4	\$ 6,200.00
A-Frame Wooden Signs	\$	250.00	4	\$ 1,000.00
A-Frame metal sign	\$	45.00	8	\$ 360.00
Banner 72 x 30", sewn edges and extra	\$	100.00	5	\$ 500.00
Banner 50 x 52"	\$	100.00	5	\$ 500.00
Store signs in English & Spanish	\$	2.00	40	\$ 80.00
Lynn Item newspaper	\$	1,200.00	1	\$ 1,200.00
Facebook ads	\$	50.00	20	\$ 1,000.00
Total - Communication Tools				\$ 24,238.86
Staffing	H	lourly Rate	# Hours	Total Cost
Extra time for driver to help tag after				
noticing contamination (1 minute per stop)			3	
Recycling Coordinator (Existing)			495	
Summer Supervisor		16	380	\$ 6,080.00
Summer Youth Hires (3)		11	840	\$ 9,240.00
Total - Staffing				\$ 15,320.00
Total Estimated Costs				\$ 39,558.86

Data & Technology

Data

- Trash & Recycling Carts master database (Excel)
- City Assessor's Property Owner database
- Waste Management Audits

Technology

- Spreadsheets (Excel)
- Google Docs on Google Drive
- Google Maps
- Cell phones for email, texts & pics
- Facebook
- Paper lists
- clipboards

The Lynn Recycling IQ Program

Curbside Feedback

18 weeks of cart checking and feedback using Oops Tags (no fines in curbside feedback area)

Messaging (English & Spanish)

- Annual Info Card Mailed to all Lynn Residents (40,000)
- Top Issue Card (No Bags) mailed to targeted Households (5,000)
- Billboards (No Bags) in top ClearChannel sites (4)
- Banners (No Bags) in targeted area neighborhoods (10)
- Store signs in English & Spanish in supermarkets and shops (40)
- Sandwich Boards (8)
- Facebook boosted posts on Recycling IQ for 20 weeks
- Newspaper Ads in Local newspaper for a week (online too)
- Newspaper articles on the Recycling IQ Program
- Community Television Segments

Annual Info Card Mailer







Aluminum and Steel Cans empty and rinse



Food and Beverage Cartons empty and replace cap



El vidrio



Bottles and Jars

lynnma.gov/recycle

Paper Papel



Mixed Paper, Newspaper, Magazines, and Flattened Cardboard

Plastic Plásticos



Kitchen, Laundry, Bath: Bottles and Containers empty and replace cap



Do Not Bag Recyclables

No Garbage

No coloque en bolsas los reciclables ni tire basura

781-268-8000 Lynn Department of Public Works



No Plastic Bags (return to retail)

No tire bolsas de plástico (devuélvalas a la tienda)



No Food or Liquid (empty all containers)

No tire comida ni líquidos



No Clothing or Linens (use donation programs)

No tire ropa ni sábanas (Por favor done a la caridad)



No Tanglers (no hoses, wires, chains, or electronics)

No tire objetos que se puedan enredar

This project is funded in part by a grant from the Massachusetts Department of Environmental Protection. Min. 30% recycled paper.



No Bags Mailer



Recycling , Lynn DPW 250 Commercial Street Lynn, MA 01905

RETURN PLASTIC BAGS TO RETAILERS No tire bolsas de plástico (devuélvalas a la tienda)





Billboards



No Bags Banners





Store Signs



NO COLOQUE EN BOLSAS LOS RECICLABLES DON'T BAG RECYCLABLES



NO PLASTIC BAGS IN RECYCLING

Thank you for recycling.

This sign funded by MassDEP

Lynn Department of Public Works 781-268-8000 lynnma.gov/recycle

Facebook Posts

RECYCLING



RecyclingWorks in Lynn is in Q Lynn, Massachusetts. Published by Julia Greene (P) - May 23 - 🐼

PLEASE SHARE. Starting in June we will be checking RECYCLING CARTS at the curb for contaminants. The #1 Contaminant in Lynn is PLASTIC BAGS. Make sure there are no plastic bags in your recycling cart. Click here to Learn more.



No Plastic Bags in the Recycling Cart. Never. Ever. Don't Do It.

In Lynn this summer we'll be rolling out a new program called the Recycling IQ Kit, thanks in part to a grant from the Massachusetts De ...





Newspaper Coverage

THURSDAY, JUNE 15, 2017 A3

The Daily Item

Lynn to launch program to raise recycling IQ

The Lynn DPW is launching the Recycling IQ Kit program Monday that will run through the end of September. The goal of the program is to raise the "Recycling IQ" of residents participating in the curbside trash and recycling program.

The Recycling IQ Kit program is funded through a grant from the Massachusetts Department of Environmental Protection (MassDEP), which also provides technical assistance. Lynn, along with six other communities, received funding and technical assistance to run the program. which was piloted last year in Lowell and West Springfield with good results.

The Recycling IQ Kit combines an aggressive campaign of education and direct feedback curbside. Included in the education efforts are a direct mail piece to all residents, newspaper ads, social media ads, as well messaging on billboards, banners, store signs and sandwich

boards that will be placed

around the city. Using od, allowing enough time grant funds, a team of for the behavior modificasummer workers will be tion of recycling right to hired from June through take effect," Green said, the end of September to adding that in Lowell and implement the curbside feedback program that will target more than 30 percent on the targeted 5,000 households on every routes. recycling collection route in the city.

Julia Greene, Lynn's recycling coordinator, said the recycling cart. Plasworkers will be lifting the tic bags are the biggest lids of more than 5,000 recycling carts daily on both in operations at recycling green and blue recycling weeks as part of the program.

"If we find a large amount of plastic bags, trash or other things that entire load, resulting in don't belong in the recy- needing to trash the load, cling cart, we will be tagging those carts with an 'Oops' tag, which will signal to Waste Management result in higher processto not pick up the carts," Greene said.

an increase in solid waste Residents whose carts tonnage. get tagged will need to dispose of the ineligible Kennedy said the Waste material and put the carts Management automated out on the next recycling trash and recycling propick-up day. gram has saved the city

"We will be checking thousands of dollars since those same carts eight it was implemented in Detimes over a 16-week peri- cember 2014.

Before the program was implemented, Lynn had virtually unlimited trash pickup, which gave no incentive for residents to West Springfield, the total recycle, resulting in one contamination dropped by of the lowest recycling rates in the state at just under eight percent. The "Contamination" is a

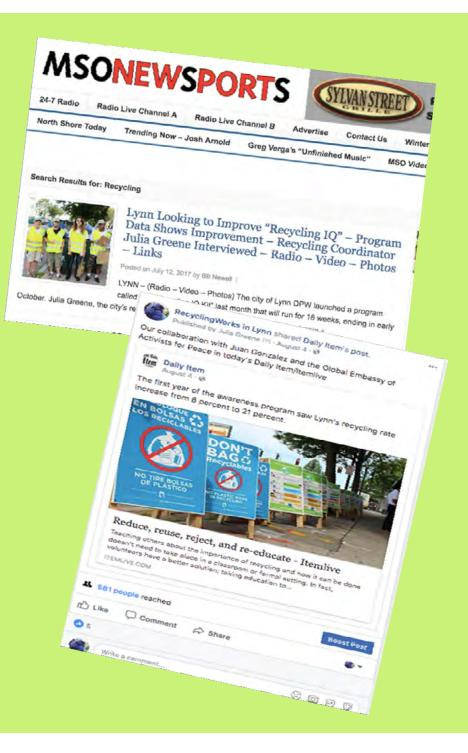
Mayor Judith Flanagan

first year of the program word used to describe saw the recycling rate initems not belonging in crease to 21 percent, and a 25-percent decrease in solid waste. The data for problem, causing a halt 2016 show continued improvement, although the processing plants. Other numbers are not as draineligible items include matic food waste, Styrofoam and

Although the tonnage construction debris. These for recycling is up, and the items can contaminate an recycling rate increased to 22 percent, there is a good amount of contamas well as endangering ination, especially with workers on the processing plastic bags. Residents are line. These problems can encouraged to bring clean plastic bags back to groing costs for the city and cerv stores.

The challenge in the coming year is to get more households to recycle, and to recycle correctly.

"If we can do that," said Kennedy, "our solid waste numbers will go down, recycling will go up, and we will continue to save money.



Lynn Community Television



Staffing – the curbside feedback program



The Oops Tag



Please leave these items out of your recycling cart! iUps! iPor favor, no tire estas cosas en el bote de reciclaje!





Do Not Bag Recyclables No Garbage No coloque en bolsas los reciclables ni tire basura

No Plastic Bags (return to retail) No tire bolsas de plástico (devuélvalas a la tienda)





No Food or Liquid (empty all containers) No tire comida ni liquidos

No Clothing or Linens (use donation programs) No tire ropa ni sabanas







No Tanglers (no hoses, wires, chains, or electronics) No tire objetos que se puedan enredar

No Big Items (wood, plastic, furniture, or metal) No tire objetos grandes

CORRECT THIS AND WE WILL COLLECT NEXT TIME. HAGA ESTO Y LO RECOGEREMOS LA PRÓXIMA VEZ.

lynnma.gov/recycle

Questions about your curbside recycling service? CALL 781-268-8000

THANK YOU FOR RECYCLING GRACIAS POR RECICLAR

RECYCLE MORE OF THESE RECICLE MÁS DE LO SIGUIENTE







empty and rinse

GLASS

El vidrio

Bottles

and Jars



Mail, Boxes, and Cardboard



PLASTICS Plásticos

Kitchen, Laundry, Bath: Bottles and Containers



lynnma.gov/recycle This project is funded in part by a grant from the Massachusetts

Department of Environmental Protection. Min. 30% recycled paper.

The Thank You Tag - not used



THANK YOU FOR RECYCLING GRACIAS POR RECICLAR **RECYCLE MORE OF THESE RECICLE MÁS DE LO SIGUIENTE** CANS -CARTONS GLASS El vidrio Latas de metal Cartones Aluminum Food and Bottles and Steel Cans Beverage and Jars empty and rinse empty and empty and rinse replace cap PAPER Papel Mail, Boxes, and Cardboard PLASTICS Plásticos Kitchen, Laundry, Bath: Bottles and Containers empty and replace car lynnma.gov/recycle This project is funded in part by a grant from the Massachusetts Department of Environmental Protection. Min: 30% recycled paper

Oops Worthy Carts

Generally three or more items considered to be contaminants.

B = Bagged recyclables or plastic bags & film in carts

Y = Yuck, food or liquids or dirt

C = Clothing or textiles

T = Tanglers. Hoses, chains, electrical cords

O = Wood, large objects of plastics, furniture, metal

S = styrofoam, foam

U = Unidentified apartment or unit number

Oops Worthy Carts in pictures







Data Collection and Analysis – 2 forms used 1. The setout sheet

TUESDAY BLUE SET OUT	TOTAL HH	27-Jun	11-Jul	25-Jul	8-Aug	22-Aug	5-Sep	19-Sep	3-Oct
Caldwell Crescent	11	10	9	9	8	1	8	8	8
Chatham St	29	16	12	10	9	11	11	13	14
Clifton Ave	25	6	14	7	9	7	10	6	8
Collins St	25	20	15	17	18	19	16	16	14
Concord St	9	11	12	8	10	9	8	8	7
Elmore St	15	8	7	4	11	10	8	10	6
Fiske Ave	37	18	19	13	15	15	17	15	22
Fiske Lane	5	3	4	2	2	3	2	3	2
Hammond St	8	9	8	5	6	5	7	7	7
Ingalls St	56	25	23	19	21	17	21	25	24
Jackson St	34	25	24	19	23	22	20	22	20
Lambert Ave	27	23	21	20	22	21	21	20	23
Lambert Terr	2	3	3	3	3	3	3	1	3
Marianna St	98	35	45	26	44	34	39	39	38
McKinley Terr	12	14	15	9	11	11	15	13	10
Rust St	5	7	8	7	6	6	6	7	5
Walter St	12	14	13	15	15	14	16	19	13
Wayne Ave	4	5	2	2	4	1	0	4	2
Webster St	13	8	8	9	10	8	6	8	9
Wells Pl	12	9	6	8	8	10	6	6	7
TOTAL CARTS SET OUT	439	269	268	212	255	227	240	250	242

Set out sheet marked up


Carlton 1 Chatham St 41 Chestnut St 64 Collins St 54 Collins St Ct 5			344	18-44	3-Aug	1544	25 Aug)	13-540	355
Chatham St 41 Chestnut St 64 Collins St 54		and the second second second	1	0	X	1			
Collins St 54 🗸	and the second se	31	24	35	27?				
	1	47	42	50	49		1		
Collins St Ct 5		34	23	28	4+31=1	35			
		5	S.	5	6		1		
Collins St Ter 18		7	6	10	13				
Daniel PL 8		5	4	5	5				
Essex St 10		14	5	5	3				
Fayette St 52	1	37	38	41	42				
Fayette Court 7		7	4	8	F		- 1		
Jewetts Ct 8		7	7	7	6				
Logan St 10	and the second second	10	8	10	12	1	1	-	
Marianna St 35	1	24	25	22	15	1			
Orange Ct 3		3	2	3	3				
Silver Lake Pl 6		4	2	9	8_				
Sisson Ter 10		5	6	5	- T			-	
Ashton Squ 3		3	3	3	4	1			
Holkingsworth St 71 🚽		37	36	30	398	1			
Cook St 33 🗸		24	27	25	13				
Wilson St 20		17	15	11	16		1		
Grant St 55 🗸		28	18	33	32		1	-	
Rock Ave 56 w		29	27	35	282		-	-	
Allen Ave 29 🛛 🗸		21	22	28	24			1	
Lookout Ter 8 🗸 🗸	/	8	5	8	8				
Beacon Hill Ave 34	1	34	28		9+26=	35	-		_
riamilton Ave 🛛 54 🔍 🗸		44 78	29	32	44			-	
Bay View Ave 38 🔨		18	20]	24	17				
Tota	4	537	416	513		1		<u></u>	

2. The Walklist

WEDNESDAY GREEN Area WALKLIST Aug 2, 2017

		1	21-Jun	6-Jul	19-Jul	2-Aug
Unit 1	3	AMITY ST				1
Unit 2	3	AMITY ST				
Unit 3	3	AMITY ST				
Unit 1	8	AMITY ST		Y		
Unit 2	8	AMITY ST				
Unit 3	8	AMITY ST				
Unit 1	13	AMITY ST				
Unit 2	13	AMITY ST		1		
Unit 3	13	AMITY ST				
Unit 4	13	AMITY ST				
Unit 5	13	AMITY ST				
Unit 6	13	AMITY ST				
Unit 1	14	AMITY ST		в		
Unit 2	14	AMITY ST		В		
urra la te		TY ST		В		
ANY IL	10	TY ST		В, Ү		
- ALLER						

	47	AMITY ST		В	B, Y, U	
	51	AMITY ST			B, U	
Unit 1	5	CHANCERY CT				
Unit 2	5	CHANCERY CT				
	6	CHANCERY CT				
	11	CHANCERY CT	-			
11	292	ESSEX ST	B, Y, O, U			
	294	ESSEX ST	B, Y, T, O, U			
	304	ESSEX ST				
	306	ESSEX ST				
10.10	308	ESSEX ST				
1.5	312	ESSEX ST			B, T, S, O	
Unit 1	316	ESSEX ST		B, S, U		
Unit 2	316	ESSEX ST				1
Unit 3	316	ESSEX ST				
Unit 4	316	ESSEX ST				
Hait 5	216	ECCEV CT				



10.0

The Walklist marked up

Thursday Blue Walklist 7-27-17

			23-Ain	13-04	27-14
UNEL	231	BOSTON ST			_
Unitit	233	INCISTION ST	224		
Citro	231	BOSTON ST		-	_
SHALL.	235	ROSTON ST			
Unit 2	235	BOSTON ST			_
Little	2.55	IDSTONS7	1		1.1
Urit 1	234	acston st			1.1.1
UHE 2	139	ICSTON ST	1		
UAR B	239	BOSTON ST	-		
Unit1	243	ACSTON ST	B.Q.II		1.1.1
UHR 2	241	ACISTICN ST			
Cine 2	243	ICSTON ST	-		1.2.3
0441	244	ICSTON ST			11.1
LAN 7	245	SOSTON ST	-	1.1	10.0
Unit 1	247	JOSTON M	it u	ñ.a	1
Unit 2	247	ICSTON ST	8.U		
UNITS	247	NUSTEN ST	1.000	1.1	
Unit 1	755			8, X, O, U	
UNE 2	255	NOSTON ST	-	8.2.0	
UNICE	255	BOSTON ST			EVU
UNITA	255	BOSTON ST			2
1	25.9	BOSTON ST	8	1.11	
	263	BOSTON ST	-		
UNE 3	215	BOSTON ST		6.8.0	BYU
Uniz 2	165	BOSTON ST			1.1
	173	ROSTON ST			
	275	BOSTON ST			
UNIT.	283	EOSTON ST			
UNIZ	183	BOSTONIST			
Int	2.63	BISTON ST			
Lett L	290	BOSTON ST	6 V		
Line 2	293	BOSYON ST	8.5.1		
Unit.1	29	BOSTON ST	8.5		
UNIT I	29	BOSTON ST	-	6, V, O	SVL
Unit 2	297	ADSTONST	-	1.1.1	
Unica	29	HOSTON ST	-		
STATE 1	30	TE NOTEOR	6, 0, U		
UNIT	30	005709157			
unt à	30	BOSTÓN ST	1000		
Unit 1	30	S INISTON ST			13451
Unit 2	180	S INCETON ST	-		2.5

					4
kit 3	105	ROSTON ST			-1.
Int 1	319	MOSTON ST		8. 4, 41	- 14
init.2	319	DOSTON ST	11		E
int 2	\$25	INCISTORI ST	0.41		10
litz 7	125	10510457	S.W.		
280	125	ICSTON ST	7.4		- L.
Int i	329	BOSTON ST			-14
Unix 2	\$29	BOSTON ST	-		
Unn 1	393	BOSTON ST	1.5.7.1/	6,0	-14
Unitz	333	BOSTON ST	5.1	R.U.	-
UNIA 3	333	BESTON ST		8. U	1.
Unit 6	1333	BOSTON ST		E.U	4
UHI I	\$87	BOSTON ST			1.
Int2	387	BOSTON ST	1.		11
0.415	387	BOSTON SP		1.00	
URR 1	\$41	BOSTON ST	6.4		- 14
ant 2	341	SOSTON ST	N.S.Y.D.		- F
len3	845	BOSTON ST	8, 0, Y, U		1.
Jan 1	4	BURFINDH ST	-	8. Y. L	11
den 2	- 5	BURFINCHST			
Jeit 1		BUKPINCH ST			-10
ants 2	1.3	NUMBER ST			ъH
linit 3		IUNHINCH ST			
	13	EJURNONST	1000		-h
	1.1	ILLUPINCH ST	1000	8, F. C.	H
	13	BUILFINCHST			1.
	-	BULFINCH ST			11
1.111	15	BULFINCHST	0.0	0.5,0	Г
CHR 2	15	BUCHINDIST			1
1.040	3.6	BIA FINCH ST	-		H
Jeit 2	it	BLAFINON ST	T. T.		1
Int. E	10	BURFINCH ST	1.5,1	8 1.12	
Linit 2	10	BULHINCH ST	41.4	1	
1,7191	11	BULRINCH ST		-	
UNE 2	4	BUUTINCH ST	-		-
Unic 3.	10	BULRINCH ST			-
9461	3	BULFINCEST		-	T
Uniz	27	BULFINCH ST	-	-	-
0.012	-	S BULFINCHET	-	-	-
-	-2	BULFINCHST	8,5	8	-

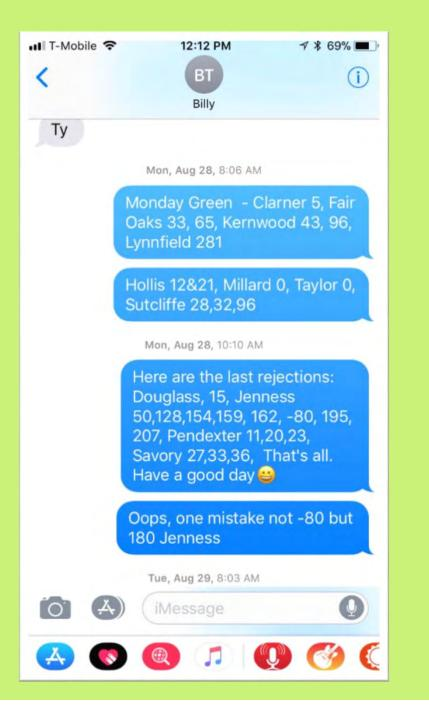
1

			29-Jun	13-Jul	27-Ju
Unit 1	231	BOSTON ST			
Unit 2	231	BOSTON ST			
Unit 3	231	BOSTON ST			
Unit 1	235	BOSTON ST		1.1	<u> </u>
Unit 2	235	BOSTON ST			
Unit 3	235	BOSTON ST			
Unit 1	239	BOSTON ST			
Unit 2	239	BOSTON ST			
Unit 3	239	BOSTON ST			
Unit 1	243	BOSTON ST	B, O, U		
Unit 2	243	BOSTON ST	-		
Unit 3	243	BOSTON ST		· · · · · ·	
Unit 1	246	BOSTON ST			
Unit 2	246	BOSTON ST			
Unit 1	247	BOSTON ST	B, U	B, O	
Unit 2	247	BOSTON ST	8, U		
Unit 3	247	BOSTON ST			
Unit 1	255	BOSTON ST		B, Y, O, U	
Unit 2	255	BOSTON ST		B, Y, U	
Unit 3	255	BOSTON ST			BOV
					9

Unit 3	305	BOSTON ST			
Unit 1	319	BOSTON ST		B, Y, U	BYU
Unit 2	319	BOSTON ST			
Unit 1	325	BOSTON ST	B, U		B
Unit 2	325	BOSTON ST	S, U		-
Unit 3	325	BOSTON ST	T, U		
Unit 1	329	BOSTON ST			
Unit 2	329	BOSTON ST			
Unit 1	333	BOSTON ST	8, 5, Y, U	B, U	
Unit 2	333	BOSTON ST	S, U	B, U	1
Unit 3	333	BOSTON ST	51	B, U	
Unit 4	333	BOSTON ST		B, U	
Unit 1	337	BOSTON ST			
Unit 2	337	BOSTON ST		в	
Unit 3	337	BOSTON ST			1
Unit 1	341	BOSTON ST	В, Ү		
Unit 2	341	BOSTON ST	B, S, Y, O, U		
Unit 3	341	BOSTON ST	B, O, Y, U		Byu
Unit 1	6	BULFINCH ST		B, Y, U	1310
Unit 2	6	BULFINCH ST		4	
Unit 1	9	BULFINCH ST			

Thursday Blue Walklist 7-27-17

Texts to Waste Management Route Supervisor



The Rejection List Report - to DPW Office & WM by 12 noon

	1		28-Jun	12-Jul	26-Jul	9-Aug	23-Aug	6-Sep	20-Sep	4-Oct
	26	BLOOMFIELD ST			B, Y, T					
Unit 1	9	BROOK ST				_				
Unit 2	9	BROOK ST							2	
	15	BROOK ST	1	0				1	1	B,U
	16	BROOK ST	0, Y							
Unit 1	20	BROOK ST								
Unit 2	20	BROOK ST								
	1	BROOKLINE AVE							В	
	2	BROOKLINE AVE		В				B, C, U		
	4	BROOKLINE AVE	B, Y			B, Y		B, Y, O, U		
	6	BROOKLINE AVE	E.					1.000		
Unit 1	7	BROOKLINE AVE	B, Y, S, U	B, Y, O, U		B, Y, U				B,U
Unit 2	7	BROOKLINE AVE		B, Y, S, U				1	1	
Unit 1	8	BROOKLINE AVE							1	
Unit 2	9	BROOKLINE AVE								
(12	BROOKLINE AVE						1		
	13	BROOKLINE AVE	S							
	16	BROOKLINE AVE	В					1		
	17	BROOKLINE AVE			B, T, O					
	20	BROOKLINE AVE	B, Y					1	1	
	42	BROOKLINE AVE						B, C, O		
	47	BROOKLINE AVE		В, Ү			B, Y, S			
	93	BROOKLINE AVE			-			-		
	61	BROOKLINE ST	С							
Unit 1	71	BROOKLINE ST							B, S, C, T, U	S,U
Unit 2	71	BROOKLINE ST								1
	73	BROOKLINE ST	B, U	B, Y, U						
Unit 1	77	BROOKLINE ST	0, U	B, Y, O				1	1	
Unit 2	77	BROOKLINE ST								
	79	BROOKLINE ST		0			1		1	
	93	BROOKLINE ST		B, Y						
	97	BROOKLINE ST					В			
	101	BROOKLINE ST								
	107	BROOKLINE ST	S, Y		B, O	B, Y, O		1		

The Daily Results Email

100	0
	1.1
-	
1.1	

Alisha Raby Cefalo <alisha.rabycefalo@goddard.edu>

to Lisa, Billy, me, Sharon, Andrew 💌

Oct 5

Hello everyone,

Today's route had 534 HH in one area. We got to all the carts we needed, thanks Billy! I finally figured out where some carts on Jones Terrace belonged to, and so added quite a few units there - to explain the jump in HH.

333 carts were set out, that is 62% of carts. We rejected 21 carts, giving us a big drop in rejection rate from 14% to 6%. Of those rejected, 12 were repeat offenders and we did 5 curbside interventions today.

Amazing day for the final Blue Thursday! Alisha

THURSDAY	BLUE ST	ATISTIC						
	29-Jun	13-Jul	27-Jul	10-Aug	24-Aug	7-Sep	21-Sep	5-Oct
Total HHS	516	519	519	523	522	523	523	534
setouts	368	350	361	336	321	331	308	333
rejected	136	94	67	51	44	47	44	21
setout rate	71%	67%	70%	64%	61%	63%	59%	62%
rejected								
rate	37%	27%	19%	15%	14%	14%	14%	6%

The Curbside Intervention

We worked with countless residents to clean up their carts before the trucks came in order to avoid an Oops tag.



The "Love Note"

The "love note" was an Oops tag with a contaminant tied to it and then hung on a door knob or railing of a residence. We left these because it was not worthy of a cart rejection but the resident was obviously still confused on what to leave out of the recycling cart



The Team









294 Letters to Property Owners of Multiple Oops Tag Properties

Offers training for residents and a sample "recycling" rider for tenant leases

118 letters were sent out 3 weeks before the Recycling IQ Program ended. By the last week, only 18 of the carts at those properties were rejected. That's an 85% decline in rejected carts.



Lynn Lease Rider

SUGGESTED SAMPLE LANGUAGE [to be attached to the lease of the apartment]

City of Lynn, MA Recycling Notice

The City of Lynn has a mandatory residential recycling program that requires all residents to separate designated materials from the waste produced in their homes for recycling by a private trash hauler or for curb-side recycling collection by the City contractor Waste Management.

Residential building owners/landlords with curbside collection Are responsible for notifying residents about trash and recycling requirements and that the tenant(s) must use the City of Lynn provided trash cart(s) and recycling cart(s) only.

Residents are required to keep the following designated materials separate from regular garbage and discard them in the City of Lynn provided 96-gallon recycle cart. (For more info on what to recycle go to www.cityoflynn.net)

WHAT TO RECYCLE: Paper & Cardboard + Metal, Glass, Plastics & Cartons (emptied, rinsed and dry)

Newspapers, magazines, catalogs, white and colored paper (staples OK), mail and envelopes (window envelopes OK), paper bags, wrapping paper, soft-cover books (paperbacks, comics, etc.; no spiral bindings).

Cardboard egg cartons and trays, smooth cardboard (food and shoes boxes, tubes, file folders, cardboard from product packaging), corrugated cardboard boxes.

Metal Food & Beverage Cans, tin, aluminum, steel food and beverage cans

Glass bottles & jars (and no other glass items).

Plastic Bottles & Containers, jars, jugs and tubs

Milk cartons & juice boxes (or any such cartons and aseptic packaging for drinks: ice tea, soy milk, soup, etc.).

WHAT NOT TO RECYCLE:

No food waste No plastic bags plastic wrap or film No foam cups or containers No Needles

CURBSIDE COLLECTION TRASH AND RECYCLING PROCEDURES

Trash must be <u>bagged</u> and then placed in the 64-gallon Trash Cart. LID MUST CLOSE. You can purchase special overflow bags for trash that does not fit in the Trash Cart. Go to <u>www.cityoflynn.net</u> for information on overflow bags. Trash is picked up weekly.

Recyclables go in the 96-gallon Recycling cart. LID MUST CLOSE. Recycling is collected every other week on the same day as the trash collection. The lid color of your recycling cart designates your collection week – green lids will be collected on the Green Weeks and blue lids will be collected on the Blue Weeks. Please see the collection schedule at www.cityofiynn.net. You do not need to sort your recyclables—Lynn has a single stream recycling system.

Please check all that apply:

- I have been given information about designated recyclable materials that must be kept separate from my trash.
- ____ I know the location of the building's trash cart(s) and recycling cart(s) and the procedures for discarding designated recyclables.
- I understand that recycling requirements apply to all residents, housekeepers, guests, subtenants, homecare workers, and other visitors.

Occupant name(s):

Occupant signature(s):

Address:

Apartment Number:

Occupant: Keep one copy for your records

Bottom of Lease Rider (close-up)

CURBSIDE COLLECTION TRASH AND RECYCLING PROCEDURES

Trash must be bagged and then placed in the 64-gallon Trash Cart. LID MUST CLOSE. You can purchase special overflow bags for trash that does not fit in the Trash Cart. Go to www.cityoflynn.net for information on overflow bags. Trash is picked up weekly.

Recyclables go in the 96-gallon Recycling cart. LID MUST CLOSE. Recycling is collected every other week on the same day as the trash collection. The lid color of your recycling cart designates your collection week - green lids will be collected on the Green Weeks and blue lids will be collected on the Blue Weeks. Please see the collection schedule at www.cityoflynn.net. You do not need to sort your recyclables-Lynn has a single stream recycling system.

Please check all that apply:

- I have been given information about designated recyclable materials that must be kept separate from my trash.
- I know the location of the building's trash cart(s) and recycling cart(s) and the procedures for discarding designated recyclables.
- I understand that recycling requirements apply to all residents, housekeepers, guests, subtenants, homecare workers, and other visitors.

Occupant name(s): _	Occu	pant	name	S):
---------------------	------	------	------	---	----

Occupant signature(s):

Address: _____ Apartment Number: _____

Preliminary Results of Property Owner Letters

Letters sent out 3 weeks before program end = 118

Last week of Program Contaminated carts set out by properties in receipt of letters = 18

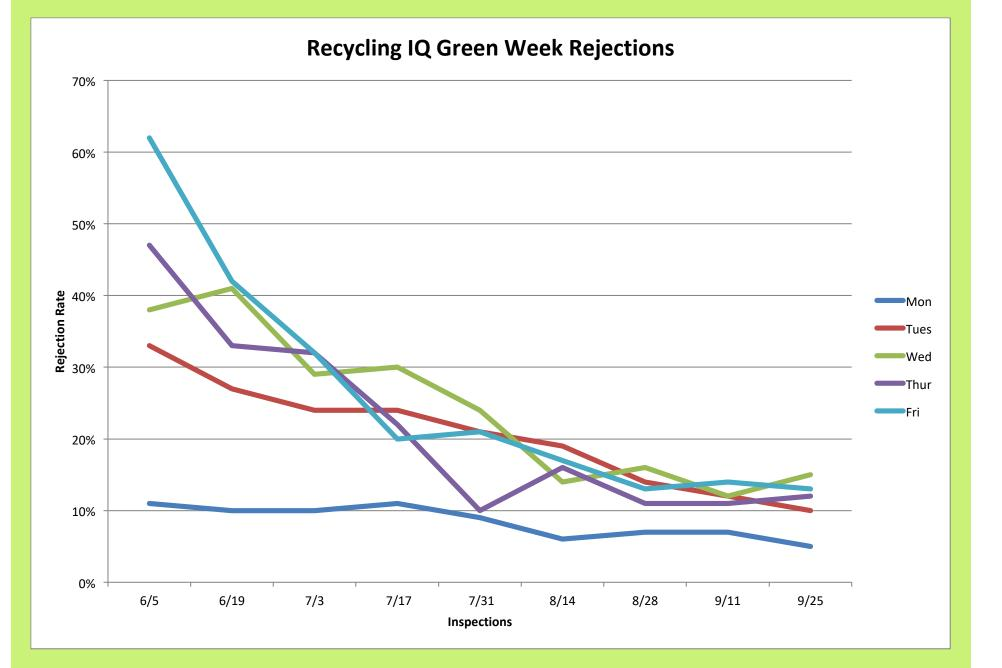
Decrease in contaminated carts = 85%

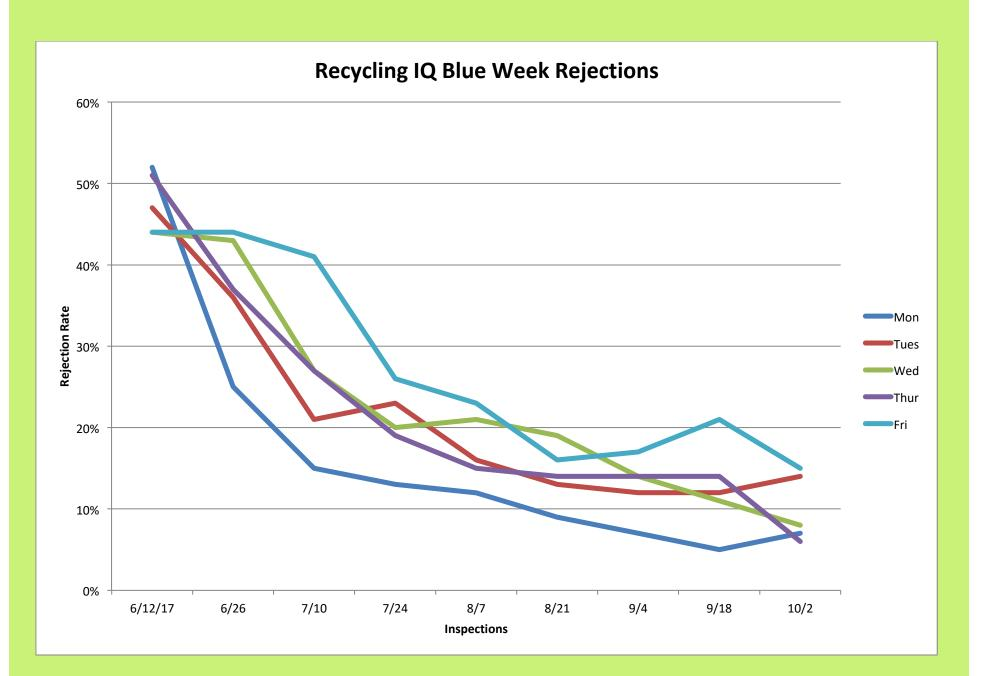
Overall Results for the Recycling IQ Program

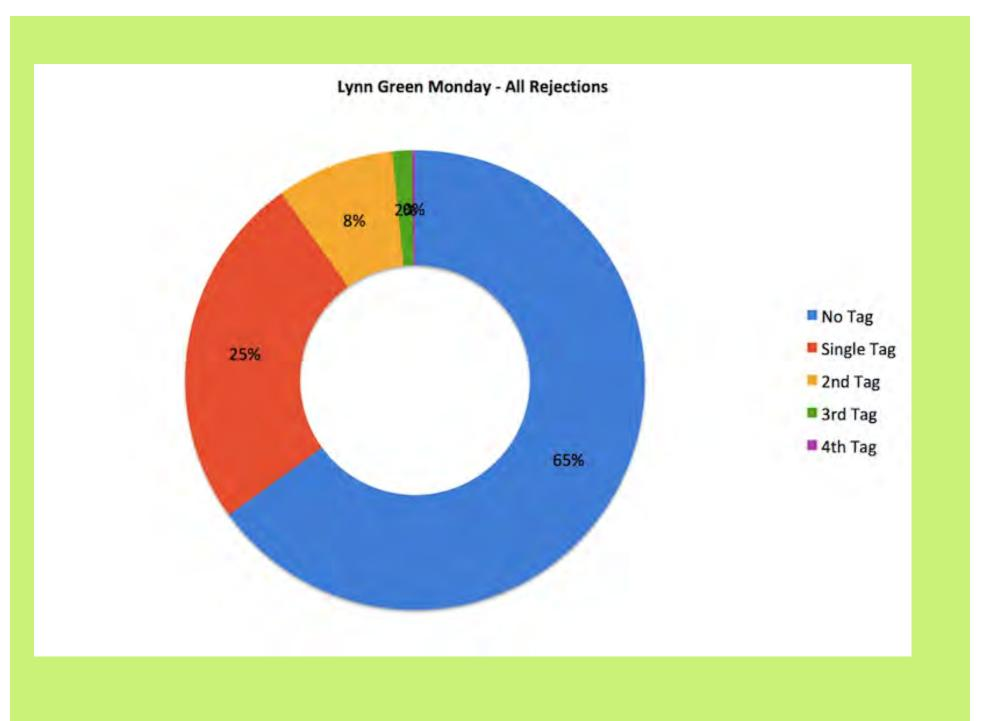
Rejection Rate first week of Program = 31.6%

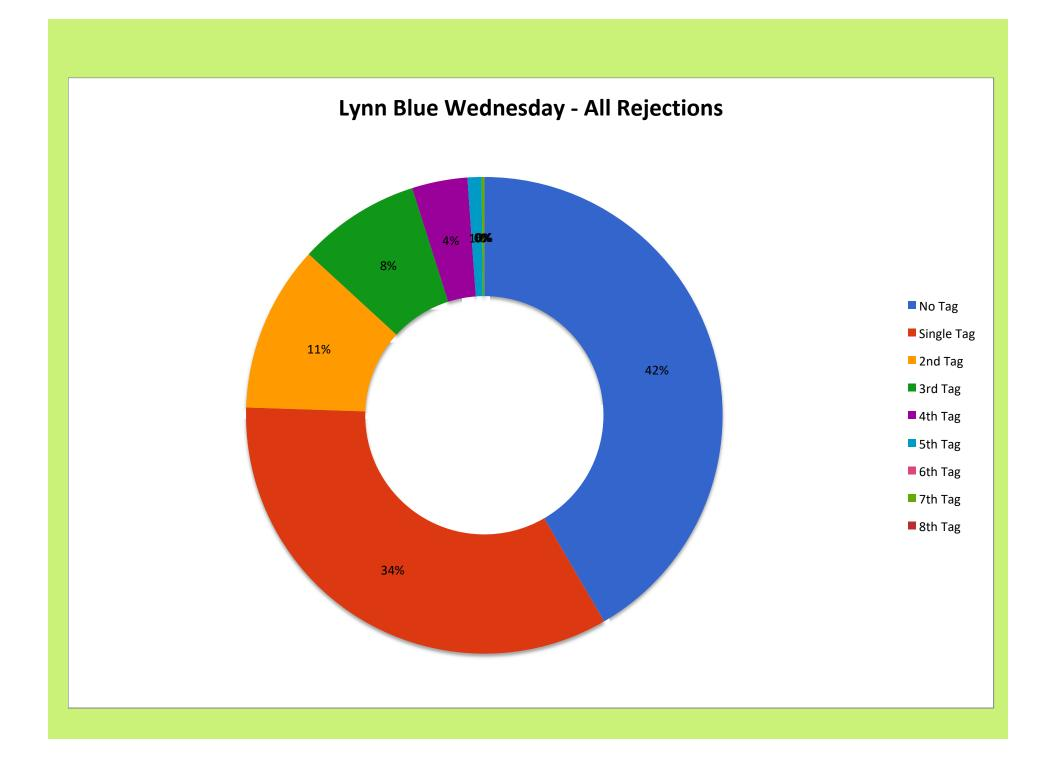
Rejection Rate last week of Program = 9.8%

Percentage Decrease in Rejections = 71.6%









Adjacent Areas Blue - October

Blue Monday Adjacents						
STREET HHS		SET OUT	REJECTED	SETOUT RATE	REJECT RATE	
EUCLID	89	41	14	46.07%	34.15%	
ROCKDALE	33	17	4	51.52%	23.53%	
MAPLE	68	23	12	33.82%	52.17%	

Blue Tuesday Adjacents					
STREET HHS		SET OUT REJECTED		SETOUT RATE	REJECT RATE
СНАТНАМ	133	22	4	16.54%	18.18%
OAKWOOD	42	22	7	52.38%	31.82%

Blue Wednesday Adjacents					
STREET HHS		SET OUT	REJECTED	SETOUT RATE	REJECT RATE
SANDERSON	31	17	3	54.84%	17.65%
CHATHAM *	101	37	18	36.63%	48.65%
PARKER	22	13	1	59.09%	7.69%

Blue Thursday Adjacents						
STREET HHS		SET OUT REJECTED		SETOUT RATE	REJECT RATE	
MOULTON	85	61	31	71.76%	50.82%	
CEDAR	66	37	23	56.06%	62.16%	

Blue Friday Adjacents						
STREET HHS		SET OUT	REJECTED	SETOUT RATE	REJECT RATE	
BROOKVALE	42	23	11	54.76%	47.83%	
MALL	35	22	11	62.86%	50.00%	
BARRETT CT	23	14	13	60.87%	92.86%	

Lynn Tonnage Solid Waste & Recycling

June – September 2017

		2016				2017			% Change	% Change
	Trash	Recycle	Total	RCY %	Trash	Recycle	Total	RCY %	Trash	Recycle
JUN	2275.51	624.40	2899.91	21.5%	2307.35	665.75	2973.10	22.39%	1.4%	6.6%
JUL	2084.79	576.04	2660.83	21.6%	2201.86	549.39	2751.25	19.97%	5.6%	-4.6%
AUG	2207.71	609.41	2817.12	21.6%	2316.47	584.52	2900.99	20.15%	4.9%	-4.1%
SEP	2083.23	594.14	2677.37	22.2%	2154.95	537.79	2692.74	19.97%	3.4%	-9.5%

What Worked

Contamination in the targeted areas decreased by 71.6% Comprehensive city-wide Recycling Education & Outreach Experiment with Property Owner (multi-family) Letters

Needs Improvement

Better Communication with Hauler

- Waste Audits
- Holding trucks back while carts inspected

Questions – Where do we go from here?

- Did Recycling improve in Lynn?
- Did recycling volume go up, while weight went down? (when liquids & trash were taken out of recycling)
- Do we enforce no recyclables in the trash?
- Do we communicate more with property owners
- How do we get Lynners to recycle more?

• Lynn's Recycling IQ

For more Information contact:

Julia Greene Recycling Coordinator Lynn Department of Public Works

Jgreene@Lynnma.gov